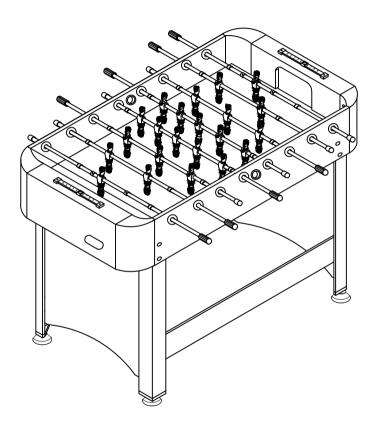


Foosball Table Assembly Instructions



Thank you for choosing Sunnydaze Décor. If you have any questions, comments or concerns please feel free to contact us by phone at: 888-881-4668, by email: customerservice@serenityhealth.com, or you could also email us via our contact us page at:www.SerenityHealth.com/contact-us/.

We stand behind our brand and the quality of the items we sell . We will send new parts,or replace products at our discretion within the one year warranty period. Before we can help, you will need to provide proof of purchase with the date of purchase and photos of the defective merchandise. We will use the photos to determine the cause of defect and for future quality control.

PARTS IDENTIFIER

HARDWARE (ACTUAL SIZE MAY VARY)

DESCRIPTION			QTY
	/#1 /	F4 * 1-1/2" SCREW	8
	[#2]	T4 * 1-1/2" SCREW	4
	[#3]	1/4" * 1-1/4" BOLT	16
	/#4 /	1/4" WASHER	16
	[#5]	T4 * 12 mm SCREW	32
	[#6]	LEG LEVELED	4
	#7	F4 * 1" SCREW	4
	[#8]	ALLEN KEY	1
	[#9]	SOCCER BALL	2

PARTS IDENTIFIER

HARDV	WARE	(ACTUAL SIZE MAY VARY)	
	P1	DESCRIPTION QTY. REQUIRENCE (EXTRA PIECES MAY BE INC.) SIDE PANEL	
	P2	END PANEL	2
	P3	PLAYFIELD	1
	/P4/	PLAYFIELD SUPPORT BRACE	2
	P5A	LEG	2
	P5B	LEG	2
	P6	LEG HIGHS PANELS	2
	P7	LEG LONGS PANELS	2
	P8	PLASTIC BENDS SCHOMBURG	2
	/P9/	PLASTIC BENDS SCHOMBURG	2
	P10	SLIDE SCORER 2	

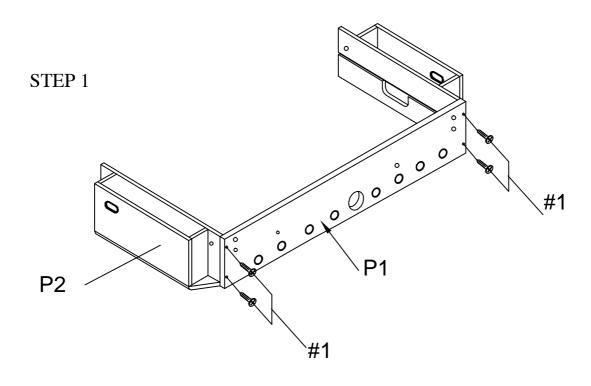
PARTS IDENTIFIER

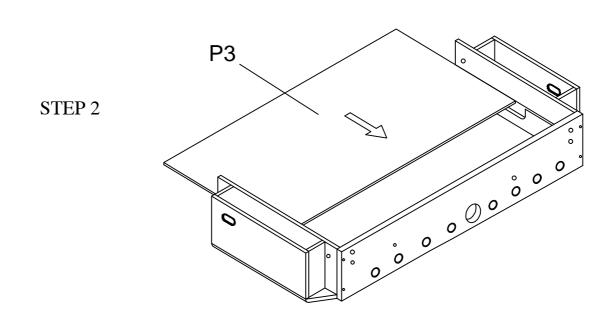
ACCESSORIES

	R1	3 PLAYER ROD	4
	R2	2 PLAYER ROD	2
	R3	5 PLAYER ROD	2
0	R4	SLEEVE	4
	R5	AWAYNEN	11
	R6	HOME MEN	11
	R7	RUBBER ROD BUSHING	16
	R8	SCREW	26
	R9	WASHER	16
	R10	ROD END CUP	8
	R11	ROD HANDLE	8

SOCCER TABLE ASSEMBLY

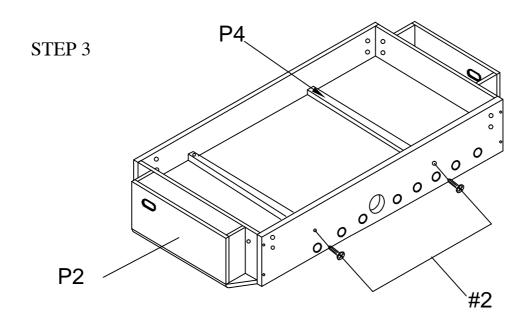
WARNING: TWO ADULTS NEEDED TO ASSEMBLE SOCCER TABLE

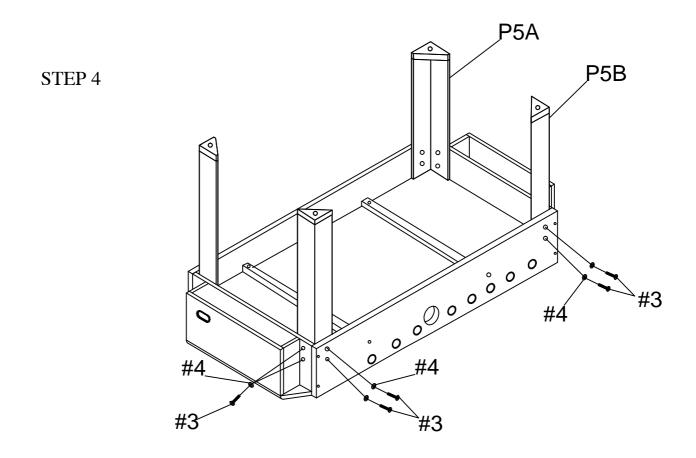




SOCCER TABLE ASSEMBLY

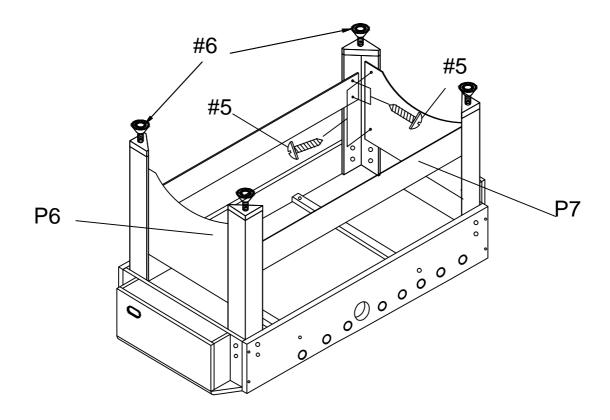
WARNING: TWO ADULTS NEEDED TO ASSEMBLE SOCCER TABLE



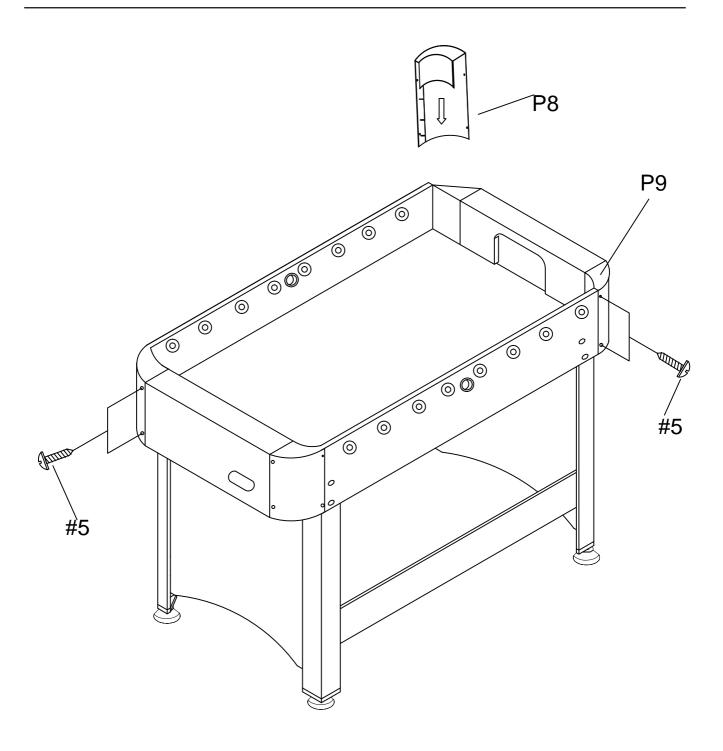


SOCCER TABLE ASSEMBLY

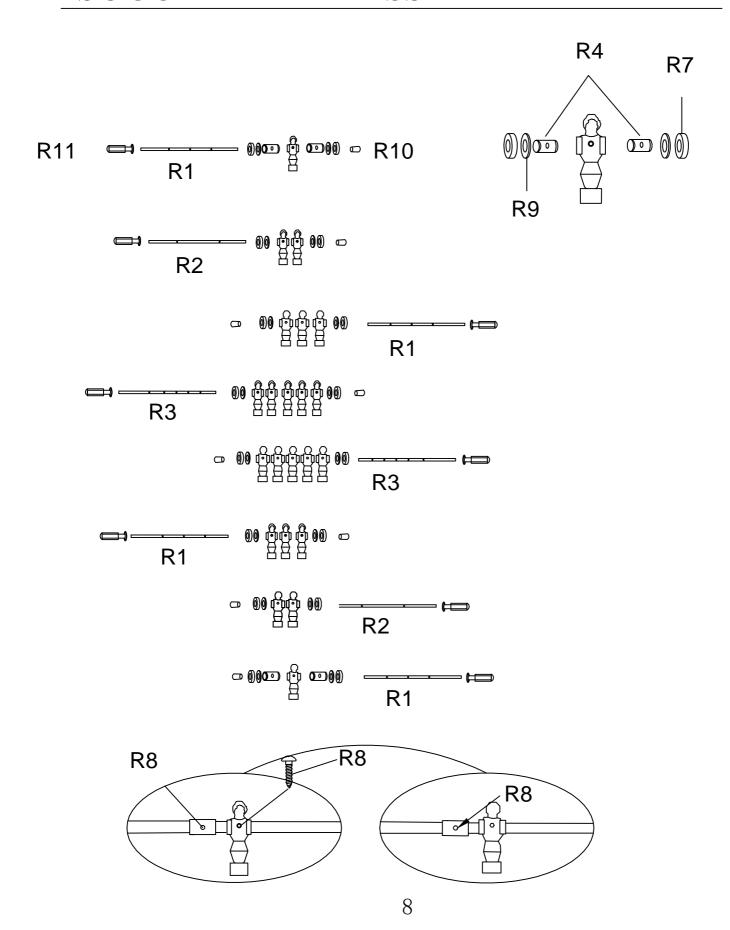
STEPS 5



SOCCER TABLE ASSEMBLY



SOCCER TABLE ASSEMBLY



SOCCER TABLE ASSEMBLY

